Paperless Recorder

RD8900 Series Starts at \$2265



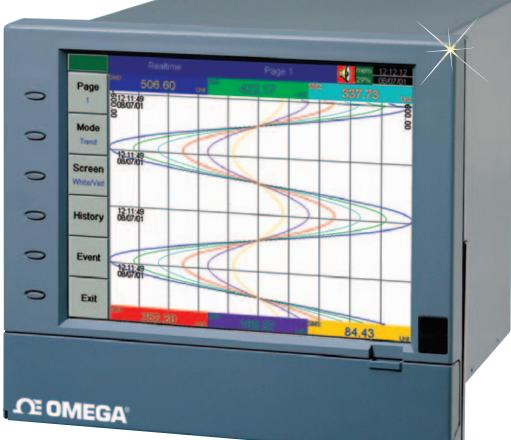
- Up to 18 Isolated Analog Inputs
- ✓ 6.1" Color TFT Display
- Plug and Play I/O Cards, 6 Slots
- User Friendly with Bar Graph, Numerical, Vertical or Horizontal Trend Display
- Auto LCD Shut Off via Infrared Detector, Prolongs Life and Saves Power
- Stores Data on Supplied 128 MB Flash Card
- Ethernet Interface Standard with RS232/422/485 Optional
- Windows Graphical Software Standard and Optional Software for Real Time View
- Portable Benchtop Option

The OMEGA® RD8900 Series paperless recorder offers real time display of data in a variety of formats on a high resolution (VGA) color TFT display. The user friendly unit with plug & play cards can easily be set to monitor, record, and evaluate any application. The user can access data on the screen, as well as from a remote site via the standard ethernet or optional RS232/422/485 serial interface. The historical data may be stored in a flash ROM, compact flash card, or collected in a remote host PC for evaluation and print out. The unit's compact size saves space and requires less than 7" behind a panel.

Specifications

Display: 6.1" TFT LCD, 640X480 pixel resolution, 256 colors

Analog Input Card: RD8900-Al1, Al2, Al3



RD8906, \$2600, shown smaller than actual size.

Resolution: 18 bits

Sampling Rate: 5 times/sec

Maximum Rating:

-2 Vdc minimum, 12 Vdc maximum (1 min for mA input)

Temperature Effect: $\pm 1.5 \mu$ V/°C for all inputs except mA input $\pm 3.0 \mu$ V/°C for mA input

Sensor Lead Resistance Effect: T/C: 0.2 $\mu V/\Omega$

3-wire RTD: $2.6^{\circ}C/\Omega$ of resistance difference of 2 leads

2-wire RTD: $2.6^{\circ}C/\Omega$ of resistance sum of 2 leads

Burn-Out Current: 200 nA Common Mode Rejection Ratio (CMRR): 120 dB

Normal Mode Rejection Ratio (NMRR): 55 dB

Isolation Breakdown Voltage Among Channels: 430 Vac min

Sensor Break Detection: Sensor open for TC, RTD and mV inputs, below 1 mA for 4 to 20 mA input, below 0.25V for 1 to 5V inputs, unavailable for other inputs

Sensor Break Responding Time:

Within 10 seconds for TC, RTD and mV inputs, 0.1 second for 4 to 20 mA and 1 to 5V inputs

Digital Input Card (RD8900-DI6)

Channels: 6 per card Logic Low: -30V min, 0.8V max

Logic High: 2V min, 30V max

External Pull-Down Resistance: 1 kΩ max

External Pull-Up Resistance: 1.5 M Ω min

Digital Output Card (RD8900-DO6)

Channels: 6 per card Contact Form: N O (form A) Relay Rating: 5 A/240 Vac, life cycles 200,000 for resistive load

Comm Module (RD8900-RS) Interface: RS232 (1 unit), RS485 or RS422 (up to 247 units) Protocol: MODBUS[®] protocol RTU mode Address: 1 to 247 Baud Rate: 0.3 to 38.4 Kbits/sec

Data Bits: 7 or 8 bits Parity Bit: None, even or odd Stop Bit: 1 or 2 bits

Standard Ethernet Communication

Protocol: Mod Bus TCP/1P, 10 BaseT; auto polarity correction for 10 BaseT

Ports: AUI (attachment unit Interface) and RJ-45 auto-detect capability

Memory

Storage Memory on Board: 8 MB CF Card: 128 MB standard; optional 1 GB

Infrared Detector

Distance: Detect moving human body within 2 m

Power: 90 to 264 Vac, 47 to 63 Hz, 60 VA, 30 W max (standard); 11 to 18 or 18 to 36 Vdc 60 VA, 30 W max (optional)

Environmental and Physical

Operating Temperature: 5 to 50°C (40 to 122°F)

Storage Temperature: -25 to 60°C (-12 to 140°F)

Humidity: 20 to 80% RH (non-condensing)

Insulation Resistance: 20 MΩ min (at 500 Vdc)

Dielectric Strength: 3000 Vac 50/60 Hz for 1 min

Vibration Resistance: 10 to 55 Hz, 10 m/S² for 2 hr

Shock Resistance: 30 m/S² (3 g) for operation, 100 g for transportation **Dimensions:**

166 W x 144 H x 174 mm D (6.54 x 5.67 x 6.85") for panel mount **Panel Cutout:** 138 x 138 mm (5.44 x 5.44")

Approval Standards

Safety: CE; EN61010-1 (IEC1010-1) Overvoltage category II, pollution degree 2

Protective Class: IP-30 front panel, indoor use, IP-20 housing and terminals


EMC

Emission: EN50081-1, EN61326 (EN55011 class B, EN61000-3-2, EN61000-3-3)

Immunity: EN50082-2, EN61326 (EN61000-4-2, EN61000-4-3, EN61000-4-4, EN61000-4-5, EN61000-4-6, EN61000-4-11, EN50204)

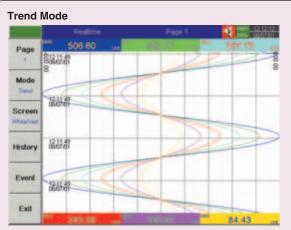


OMEGACARESM extended warranty program is available for models shown on this page. OMEGACARESM covers parts, labor, and equivalent loaners. Ask your sales representative for full details when placing an order.



Characteristics

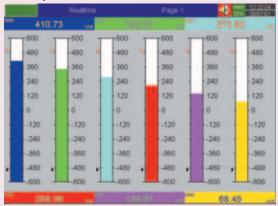
Туре	Range	Accuracy @25°C	Input Impedance	
J	-120 to 1000°C (-184 to 1832°F)	±1°C	2.2 MΩ	
K	-200 to 1370°C (-328 to 2498°F)	±1°C	2.2 MΩ	
Τ	-250 to 400°C (-418 to 752°F)	±1°C	2.2 MΩ	
Ε	-100 to 900°C (-148 to 1652°F)	±1°C	2.2 MΩ	
B	0 to 1820°C (32 to 3308°F)	±2°C (200 to 1820°C)	2.2 MΩ	
R	0 to 1767.8°C (32 to 3214°F)	±2°C	2.2 MΩ	
S	0 to 1767.8°C (32 to 3214°F)	±2°C	2.2 MΩ	
N	-250 to 1300°C (-418 to 2372°F)	±1°C	2.2 MΩ	
L	-200 to 900°C (-328 to 1652°F)	±1°C	2.2 MΩ	
PT100 (DIN)	-210 to 700°C (-346 to 1292°F)	±0.4°C	1.3 kΩ	
PT100 (JIS)	-200 to 600°C (-328 to 1112°F)	±0.4°C	1.3 kΩ	
mV	-8 to 70 mV	±0.05%	2.2 MΩ	
mA	-3 to 27 mA	±0.05%	70.5 Ω	
0~1V	-0.12 to 1.15V	±0.05%	32 kΩ	
0~5V	-1.3 to 11.5V	±0.05%	332 kΩ	
1~5V	-1.3 to 11.5V	±0.05%	332 kΩ	
0~10V	-1.3 to 11.5V	±0.05%	332 kΩ	



View max 6 real time data trends vertically

- Recognize data trends easily by different colors and tag names
- \checkmark Switch to other configured pages easily by "Page" function key
- Display current "Time/Date" information
- Remind the user of "Alarm" or "Memory Full"

Bar Graph Mode



View max 6 real time data in bar graphs

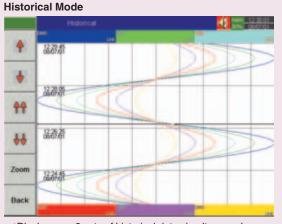
- ✓ Scale individually by user in "configuration"
- ✓ Display data value and tag name in different colors
- together with each bar graph
- Mark "Hi/Lo" alarm limits
- ✓ Display current "Time/Date" information
- Remind the user of the "Alarm" or "Memory Full"

Numerical Mode



View max 6 real time data in numbers

- ✓ Display data value and tag name in different color
- Mark "Hi/Lo" alarm limits
- Display current "Time/Date" information
- Remind the user of the "Alarm" or "Memory Full"



- Display max 6 sets of historical data simultaneously
- Access precise data value at a point selected by moving the "ruler"
- "Zoom" to expand/contract the display time span
- ✓ View historical data trends and their respective data values
- Recognize trends easily by different colors and individual tag names

Alarm List

	1					500 12 41 506 00007	
110.00	Ack	Туре	Source	Active Time	Clear Time	Status	1
A	3	Event	PW ON	2001/6/7 12 21 37			1
T		LaAlam	SME	2001/6/7 12 21 41	2001/6/7 12:25:10	Cleared	
5	5 8	LaAlarm	SIM12	2001/8/7 12:21 41	2001/6/7 12:26:44	Cleared	
	6 8	LoAlarm	SMID	2001/6/7 12:21:41	2001/6/7 12 25 6	Cleared	
	7 2	HiAlam	SMO	2001/6/7 12:22:12	2001/6/7 12:25:3	Cleared	
	8 8	HiAlarm	SIMO	2001/6/7 12:25:33	2001/6/7 12:29:34	Cleared	
	9.8	HAlarm	SMID	2001/8/7 12:25 48	2001/6/7 12:30:10	Cleared	
	10 1	HiAlam	SIME	2001/8/7 12:26:35	2001/6/7 12:29:11	Cleared	
	11 8	HiAlarm	SIM12	2001/8/7 12:26:45	2001/8/7 12:29:11	Cleared	
-	12 2	LoAlarm	SIM12	2001/8/7 12:29 12	2001/6/7 12 31 5	Cleared	
	13 8	HiAlarm	SIME	2001/8/7 12:29:57	2001/8/7 12:31:5	Cleared	
	14 2	LoAlarm	SMO	2001/8/7 12:30:30	2001/6/7 12:31:15	Cleared :	
	15 8	LuAlim	SIM18	2001/8/7 12 30 62	2001/8/7 12:31:51	Cleared	
	16 🖬	HiAlam	SIM12	2001/8/7 12:31:5	2001/8/7 12:31:47	Cleared	
1000	17 8	LoAlarm	SIME	2001/8/7 12:31:38	2001/8/7 12:31:55	Cleared	
	18 🖬	LoAlarm	SIM12	2001/6/7 12:31:48	2001/6/7 12:33:27	Cleared	
witten	19 8	HiAlarm	SIMD	2001/8/7 12:32:18	2001/8/7 12:34:6	Cleared :	
		HiAlarm	SMID	2001/0/7 12:32:32	2001/6/7 12:34:6	Cleared	
	21 2		SMS	2001/6/7 12:33 10	2001/6/7 12:34:6	Cleared	
~		HiAlarm	SIM12	2001/8/7 12:33:28	2001/8/7 12:35 7	Cleared :	
Contraction of		LoAlarm	SIMD	2001/6/7 12:34:6	2001/8/7 12:37:7	Cleared	
Ack All		LtAlarm	SIM18	2001/6/7 12:34:12	2001/8/7 12:37:7	Cleaned	
		LoAlarm	SINE	2001/6/7 12:34:58	2001/6/7 12:37:7	Cleared	
	20.8	LoAlarm	SIM12	2001/8/7 12:35:8	2001/6/7 12:37:7	Cleared	1
Back	2010	Hubbert	SM12	2001/8/7 12 37/8		Alatte	
Dack	20.0	LoAlam	SMO	2001/0/7 12:37:19		Normal	
		LEAlism	SIMTH	2001/6/7 12 37 33		Alarm	
	30.0	1 editore.	CAR	2005/07/12/28 19		hickness	

List all the alarm records clearly with useful information
Browse through the alarm list or "acknowledge" alarm

easily by function keys on the vertical bar

Remind the user of the alarm status in different colors

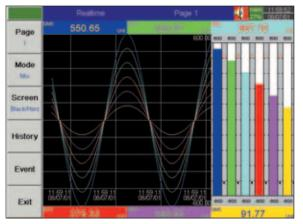
Configuration Mode

	Configuration	Pen1	12/25/50
+	1 2 3 4 5 6 General Type Analog hout		11 12 13 •
•	DataLog High Compress		Int
+	Properties Source: 1-1 (Sill EngineeringHight 100.000		Low 0 000
-	Event Type SetPoint	Job1	Job2
4	1 H 500.00 Log/	Alarm • N	Action •
	2 10 - 500 00 1.00		
Enter	2 Lo _ 500 00 Log	Alarm 🔳 💻 N	Action 💌 💌

- Configure pen (input/output, pen name, event, job.....)
- Configure page (color, pen, decimal, pen width.....)
- Configure timer

Configure instrument (storage media, display, communication, time/date....)

Realtime trend screen.





MOST POPULAR MODELS HIGHLIGHTED!

To Order (Specify Model Number)		
Model No.	Price	Description
RD8901	\$2265	Recorder, 1-input, color, 5 spare I/O slots
RD8902	2285	Recorder, 2-input, color, 5 spare I/O slots
RD8903	2300	Recorder, 3-input, color, 5 spare I/O slots
RD8904	2500	Recorder, 4-input, color, 4 spare I/O slots
RD8905	2565	Recorder, 5-input, color, 4 spare I/O slots
RD8906	2600	Recorder, 6-input, color, 4 spare I/O slots
RD8909	2900	Recorder, 9-input, color, 3 spare I/O slots
RD8912	3200	Recorder, 12-input, color, 2 spare I/O slots
RD8915	3400	Recorder, 15-input, color, 1 spare I/O slot
RD8918	3600	Recorder, 18-input, color, no spare I/O slots

Options (Field Installable in Spare I/O Slots, One Slot Required for Each Item)

Model No.	Price	Description
RD8900-Al1	\$145	Analog input card, 1-channel
RD8900-Al2	245	Analog input card, 2-channels
RD8900-AI3	375	Analog input card, 3-channels
RD8900-DI6	275	Digital input card, 6 inputs
RD8900-DO6	275	Digital output card, 6 relays/alarms
RD8900-DO12	465	Digital output card, 12 relays/alarms
RD8900-TPS	199	Transmitter power supply (24 Vdc 180 mA)

Accessories

Model No.	Price	Description
RD8900-BPS	\$205	Kit to convert to benchtop style
RD8900-SW2	195	Software, real time graphical via comm port
1GB-FC	65	Memory card,1 GB compact flash (optional); standard with recorder: 128 MB

Comes complete with operator's manual, panel mounting brackets, basic observer software for non-communication application and 128 MB flash card.

Notes: Recorder offers Ethernet interface as standard. To include RS232/422/485 communications add "-RS" suffix and add \$155 to price. Feature may be field installed by ordering RD8900-RS. To include counter/totalizer math functions add "-MATH" suffix and \$325 to price. To operate on DC power add "-DC12" (for 11 to 18 Vdc) or "-DC24" (for 18-36 Vdc) suffix, no additional charge

Standard software provided with recorder supports transfer of data and recorder configuration only via the memory card. User must have a memory card reader (not provided) connected with the host computer. The data may be read, analyzed, printed or transferred via an Excel type file to another application. The RD8900-SW2 allows above, plus supports real time monitoring and configuration via the communications port. Software is Windows 98, NT, 2000 and XP compatible.

Ordering Examples: RD8906, recorder with 6 inputs, plus *RD8900-DO6*, digital output card, plus **1GB-FC**, memory card, \$2600 + 275 + 65 = **\$2940**. OCW-3, OMEGACARE[™] extends standard 1-year warranty to a total of 4 years (\$350), \$2600 + 350 = **\$2950**.

\$2600 + 275 + 65 = \$2940. OCW-3, OMEGACAREsm extends standard 1-year warranty to a total of 4 years (\$350), \$2600 + 350 = \$2950. **RD8903**, recorder with 3 inputs, plus **RD8900-DI6**, digital input card, plus **RD8900-BPS**, kit to convert to benchtop style, plus **RD8900-SW2**, software for real time graphical via communications port, \$2300 + 275 + 205 + 195 = \$2975. OCW-3, OMEGACARESM extends standard 1-year warranty to a total of 4 years (\$350), \$2300 + 350 = \$2650.

omega.co.uk®

Your One-Stop Source for Process Measurement and Control!

Freephone 0800 488 488 | International +44(0) 161 777 6622 | Fax +44(0) 161 777 6622 | Sales@omega.co.uk

www.omega.co.uk



UNITED STATES www.omega.com 1-800-TC-OMEGA Stamford, CT.

CANADA www.omega.ca Laval(Quebec)

1-800-TC-OMEGA

GERMANY

www.omega.de Deckenpfronn, Germany 0800-8266342 UNITED KINGDOM www.omega.co.uk Manchester, England 0800-488-488 +44-(0)161-777-6611

> FRANCE www.omega.fr 0800-466-342

BENELUX www.omega.nl 0800-099-33-44



More than 100,000 Products Available!

Temperature

Calibrators, Connectors, General Test and Measurement Instruments, Handheld Instruments for Temperature Measurement, Ice Point References, Indicating Labels, Crayons, Cements and Lacquers, Infrared Temperature Measurement Instruments, Recorders, Relative Humidity Measurement Instruments, PT100 Probes, PT100 Elements, Temperature & Process Meters, Timers and Counters, Temperature and Process Controllers and Power Switching Devices, Thermistor Elements, Probes and Assemblies, Thermocouples, Thermowells and Head and Well Assemblies, Transmitters, Thermocouple Wire, RTD Probes

Flow and Level

Air Velocity Indicators, Doppler Flowmeters, Level Measurement, Magnetic Flowmeters, Mass Flowmeters, Pitot Tubes, Pumps, Rotameters, Turbine and Paddle Wheel Flowmeters, Ultrasonic Flowmeters, Valves, Variable Area Flowmeters, Vortex Shedding Flowmeters

pH and Conductivity

Conductivity Instrumentation, Dissolved Oxygen Instrumentation, Environmental Instrumentation, pH Electrodes and Instruments, Water and Soil Analysis Instrumentation

Data Acquisition

Communication Products and Converters, Data Acquisition and Analysis Software, Data Loggers Plug-in Cards, Signal Conditioners, USB, RS232, RS485, Ehernet and Parallel Port Data Acquisition Systems, Wireless Transmitters and Receivers

• Pressure, Strain and Force

Displacement Transducers, Dynamic Measurement Force Sensors, Instrumentation for Pressure and Strain Measurements, Load Cells, Pressure Gauges, Pressure Reference Section, Pressure Switches, Pressure Transducers, Proximity Transducers, Regulators, Pressure Transmitters, Strain Gauges, Torque Transducers, Valves

Heaters

Band Heaters, Cartridge Heaters, Circulation Heaters, Comfort Heaters, Controllers, Meters and Switching Devices, Flexible Heaters, General Test and Measurement Instruments, Heater Hook-up Wire, Heating Cable Systems, Immersion Heaters, Process Air and Duct, Heaters, Radiant Heaters, Strip Heaters, Tubular Heaters